Brought to you by the NCER







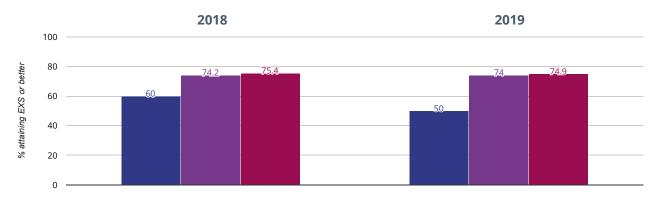
If you have any queries regarding the data within the Real Time Data graphs, please contact your Local Authority.



TILSTOCK COFE PRIMARY SCHOOL



Example 2 Reading - attaining EXS or better

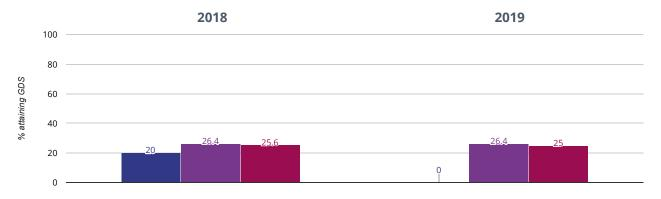


50% in 2019



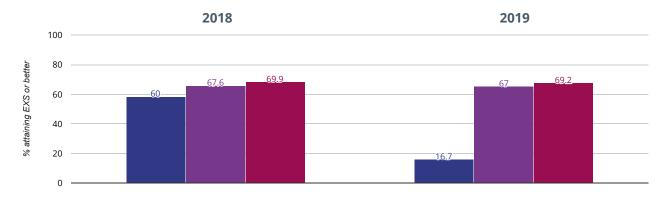
Tilstock CofE Primary School Shropshire (125) NCER National (16542)

II Reading - attaining GDS



0% in 2019

20% points drop since 2018

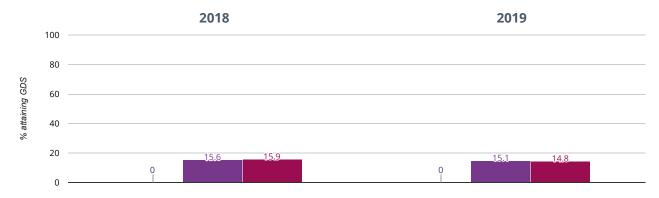


16.7% in **2019**

43.3% points **drop since 2018**

■ Tilstock CofE Primary School ■ Shropshire (125) ■ NCER National (16542)

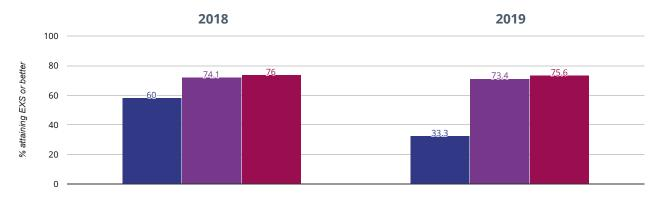
Writing - attaining GDS



0% in 2019

0% change from 2018

Maths - attaining EXS or better

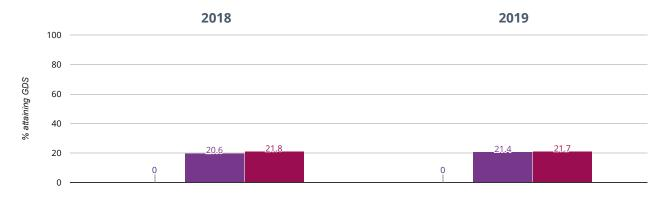


33.3% in 2019

26.7% points **drop since 2018**

■ Tilstock CofE Primary School ■ Shropshire (125) ■ NCER National (16542)

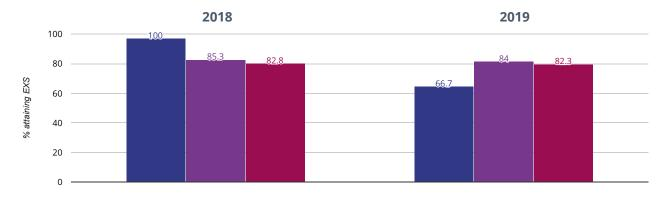
Maths - attaining GDS



0% in 2019

0% change from 2018

Science - attaining EXS

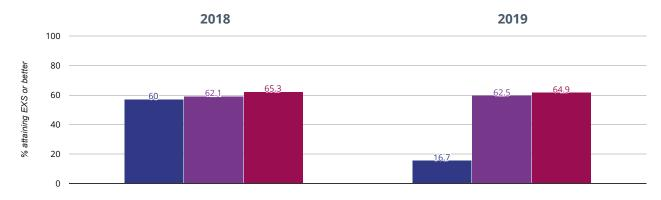


66.7% in 2019

33.3% points **drop since 2018**

■ Tilstock CofE Primary School ■ Shropshire (125) ■ NCER National (16542)

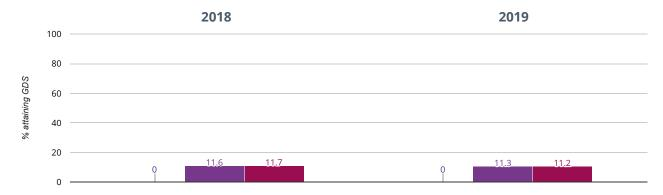
$\ensuremath{\mathring{\mbox{\tiny th}}}$ RWM - attaining EXS or better



16.7% in **2019**

43.3% points **drop since 2018**

் RWM - attaining GDS

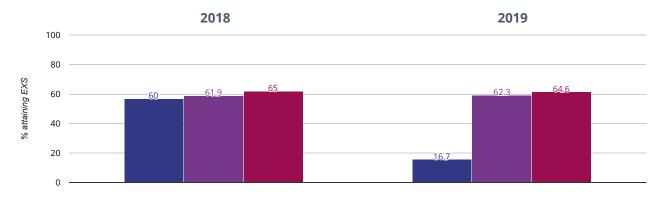


0% in 2019

0% change from 2018

■ Tilstock CofE Primary School ■ Shropshire (125) ■ NCER National (16542)

் Reading, Writing, Maths and Science - attaining EXS



16.7 in **2019**

43.3 points drop since 2018